

# Add an element of "home" to your house with a Napoleon Wood Burning Fireplace.

High Country 3000 ECO	4 - 5
High Country 6000-1	6 - 7
High Country 7000	8 - 9
High Country 8000.	10 - 11
Outstanding Features	12
Anatomy of the Perfect Fireplace	13- 14
Specs, Options, Features & Accessories	15



The High Country 7000 shown with Smooth Decorative Brick Panels.



### FIND YOUR HAPPY (fire)PLACE.

Throughout the ages, people have gathered around fires to share in life's greatest joys.

There's just something about the glow of flickering flames that makes special moments feel even warmer.

A Napoleon fireplace is uniquely designed to brighten the vibe of any room in your house. Napoleon has an incredible range of designer options to fit any vision.

A fire not only raises the warmth and ambiance of a room, it can raise the value of your home. A fireplace offers some of the highest returns of any remodeling project. And that should make you feel good all over.

And so you can keep enjoying that positive glow for years and years and years to come, every Napoleon fireplace is backed by a solid warranty.



## High Country 3000 Eco



#### Wood Burning Elegance

Napoleon's High Country 3000 Eco wood burning fireplace is the smaller version of the powerful High Country Series. The High Country 3000 Eco has a catalytic combustor, yes, just like your car. This fireplace has lower emissions and burns up to 25% longer than it's predecessors. Four stainless steel secondary air tubes supercharge the fuel burning process and generates a fascinating display of YELLOW DANCING FLAMES. Only Napoleon provides wood burning fireplaces that have an elegant, rustic style and are built to incredibly high quality standards.

NZ3000H

40 1/4"w x 31 5/8"h (faceplate size)

For more detailed specifications on this unit, see pages 14



Napoleon Handle



Steel Andirons in Charcoal Finish



Optional Heat Resistant Gloves



Complete Arched Wrought Iron Double Doors, Faceplate, Grill & Keystone



Arched Faceplate & Modern Inset in Painted Black Finish with Painted Black Cast Iron Double Doors



Arched Faceplate & Heritage Inset in Painted Black Finish with Painted Black Cast Iron Double Doors





The High Country 3000 Eco shown with arched faceplate with modern insets and black cast iron double doors.



## High Country<sup>™</sup> 6000-1

#### A Showcase For Your Home



The perfect blend of elegant, rustic styling and state-of-the-art wood burning technology makes this luxurious fireplace an ideal choice to add class and artistry to your home. With an impressive 792 sq. in. viewing area, the High Country 6000 stands out in the crowd and is well deserving of the Napoleon insignia. Treasured for its quality and performance, every Napoleon fireplace is hand crafted to last for generations.

#### NZ6000-1

48 1/2"w x 35 3/16"h (faceplate size)

For more detailed specifications on this unit, see pages 14



Complete Arched Wrought Iron Double Doors, Faceplate, Grill & Keystone



Shown Complete with Arched Black Cast Iron Double Doors, Arched Faceplate, Grill & Keystone in Painted Black Finish



Andirons Painted Black Finish



Optional Arched Screen Kit Painted Black Finish



Optional Country Crane & Hearth Pot



Optional Heat Resistant Gloves





The High Country 6000 shown with wrought iron finish double doors, faceplate, upper grill and keystone



## High Country 7000

#### Natural Beauty on a Scale Never Seen Before



The Napoleon High Country 7000 wood burning fireplace is inspired by a European clean face design and features a huge viewing area. An exclusive counterbalanced ZERO GRAVITY door system operates the screen and heat radiating ceramic glass independently, allowing the fire to be viewed through either the glass, screen or both. The large firebox holds up to 50 lbs of wood and is lined with custom molded refractory brick panels.

#### NZ7000

46 3/8"w x 25 1/8"h (opening size)

For more detailed specifications on this unit, see pages 15



Steel Andirons in Charcoal Finish



Heat Resistant Gloves



Smooth Decorative Brick Panels



Fluted Decorative Brick Panels





The High Country 7000 shown with Fluted Decorative Brick Panels.



## High Country<sup>™</sup> 8000

#### Warming Homes & Hearts



The Napoleon High Country 8000 is a large, clean face wood burning fireplace with an exceptionally wide viewing area. The exclusive counterbalanced ZERO GRAVITY door system operates the screen and heat radiating ceramic glass independently. This allows the fire to be viewed through either the glass, screen or both as they glide effortlessly up behind the wall. Boasting a large firebox that is lined with custom molded refractory brick, the High Country 8000 can hold up to 50 lbs of wood.

#### NZ8000

46 3/8"w x 34 1/4"h (opening size)

For more detailed specifications on this unit, see pages 15



Steel Andirons in Charcoal Finish



Heat Resistant Gloves



Smooth Decorative Brick Panels



Traditional Decorative Brick Panels



Herringbone Decorative Brick Panels





The High Country 8000 shown with Traditional Decorative Brick Panels.



## **Outstanding Features**

of Napoleon's Advanced Technology







## Help Protect The Environment With A Napoleon Wood Burning Fireplace

Heating your home with a Napoleon high efficiency fireplace, stove or insert releases no more carbon dioxide than a dying tree would lying on the forest floor. In fact, when the entire carbon cycle is considered, a Napoleon fireplace heats your home more efficiently and with less impact on the environment than any other heating fuel option.

#### **Outstanding Craftsmanship**

Fine details are designed in every aspect of Napoleon fireplaces... individually handcrafted with pride of excellence.

#### WHISPER QUIET Heat Circulating Blower System

The extreme heat resistant "H" class bearings featured in Napoleon's superior heat circulating blower, creates a lasting "whole home" comfort with adjustable high & low speeds. Available on the NZ3000H and NZ6000-1 only.

#### ZERO GRAVITY Door System

The ZERO GRAVITY™ door system found on both the 7000 and 8000 models, boast glass and screen doors that have precision 4 way roller systems that have been proven and tested to 50 years of operation. The door system also allows glass and screen doors to operate independently and glide up behind the wall.

## High Country 3000 Eco

#### Anatomy of the Perfect Fireplace

- 1. Primary combustion air is brought into the unit through the fresh air intake collar located on the bottom side of the unit.
- 2. Catalytic combustor increases efficiency, decreases emissions and provides longer burn times.
- 3. Combustion takes place inside the firebox where smoke and gases are directed around a large baffle and through a catalyst (similar to the technology in a car) which burns off harmful gasses. As these gasses burn, the catalyst radiates more heat into the room providing maximum efficiency.
- 4. The optional hot air gravity central heating vent system may be used to distribute heat to an adjoining room (located either above or beside the room containing the fireplace).
- 5. The optional blower provides an ideal means of circulating warm air within the home. Where location permits and extreme cold temperatures are not experienced, this blower may also be installed to utilize fresh outside air to introduce "positive pressure" to the home. The powerful 320 CFM blower can be installed remotely from the unit (ie. basement) so you can enjoy increased air circulation with WHISPER QUIET operation.
- Radiant Heat.
- 7. A single air control regulates the burn rate.
- High Heat Ceramic Glass for added durability.
- 9. Primary air is directed down along the glass before being combusted to help keep the glass clean.
- 10. Fully insulated outershell to reduce clearances.
- 11. Pre-heated secondary combustion air is injected into the top of the fire box to help combust any un-burnt fuel gasses before they reach the catalyst. This provides both a dazzling blanket of fire and extracts the maximum amount of heat per fuel load.
- 12. Cast iron baffle and bypass door are durable and allow for easy start up and refueling.
- 13. Cool Room air circulates around the firebox and is pushed back into the room for additional heat.

Approved with chimneys

Any 7" diameter chimney listed to these standards may be installed. In accordance with these standards, the unit may also be connected to any chimney listed to CAN/ULC-S604 and CAN/ULC-S629 for Canada or UL-103HT for the United States.

#### Minimum Clearance to combustibles

Minimum, fireplace 0" to stand offs (rear) 6" to sides

Ceiling enclosure 84" from the base of the unit Ceiling (in front of fireplace) 84" from the base of the unit

Chimney 2" (follow manufacturer's instructions)

Hot air gravity duct work

Mantle to top of faceplate from 12" (with mantel protruding 2") to 18" (with mantel protruding 8")

Minimum hearth extension 20" x 54" non-combustible surface



No Ducting

**Hot Air Venting Options** 







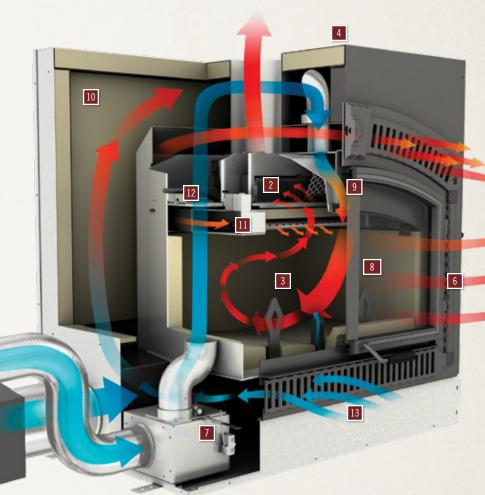
Gravity Vent

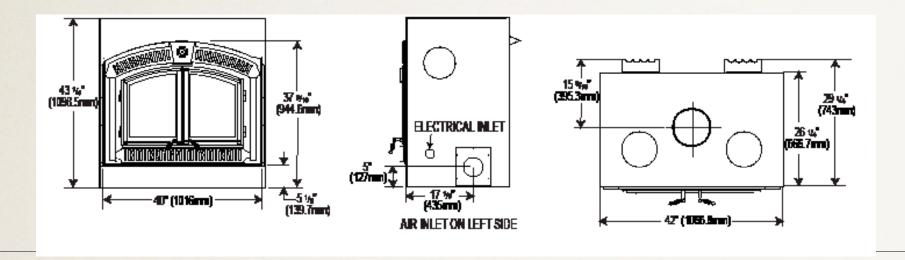
Central Heating





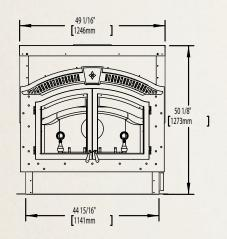


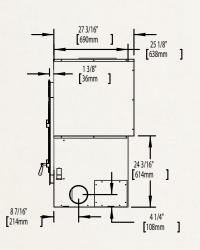


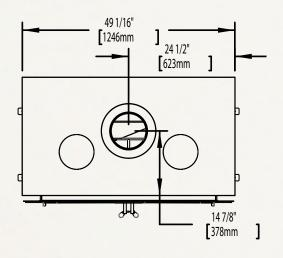


## **High Country** 6000 Shown on pages 6 & 7

BLOWER HOUSING





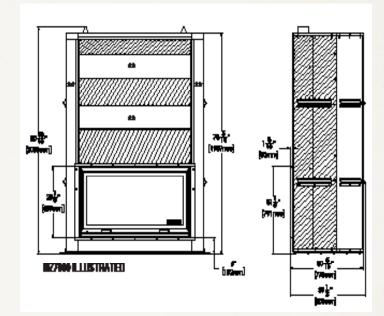


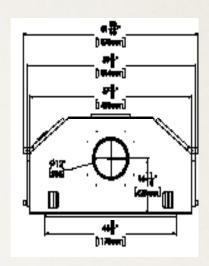
Model	Firebox Capacity (cu. ft.)	Log Size (Max)	Emissions (Grams Per Hour)	Flue Diameter	Outside Air for Combustion	Mobile Home Approved	Central Heating and/or	Glass Size (x2)		Weight of Bricks	Weight without Bricks
	(0.11.11.7)	()	(aramo r or mour)		002.000	7.1557.000	Blower	Width	Height		
NZ3000H*	2.3	25"	3.25	8"	Yes	No	Optional	12 ½"	17"	103 lbs	448 lbs
NZ6000-1**	4.8	32"	N/A	8"	Yes	No	Optional	16 3/8"	21 3/8"	110 lbs	583 lbs

<sup>\*</sup>Tested and listed by Intertek Testing Services Ltd. as per North American standards: CAN/ULC S610, UL 127 for factory built fireplaces and to US EPA's crib wood emissions standards for 2015 (EPA 40 CRF Part 60). CERTIFIED TO COMPLY WITH 2015 PARTICULATE EMISSIONS STANDARDS. NOT APPROVED FOR SALE AFTER MAY 15, 2020.

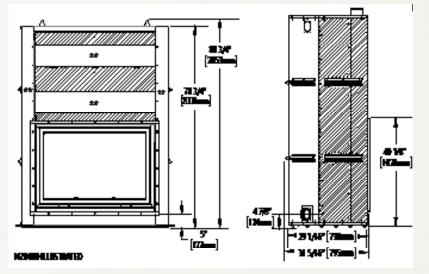
<sup>\*\*</sup>Tested and listed by Intertek Testing Services Ltd. as per North American standards: CAN/ULC S610, UL 127 for factory built fireplaces.

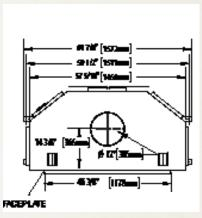
**High Country** 7000 Shown on pages 8 & 9





High Country 8000 Shown on pages 10 & 11





Model	Firebox Capacity (cu. ft.)	Log Size (Max)	Emissions (Grams Per Hour)	Flue Diameter	Outside Air for Combustion	Mobile Home Approved	Central Heating and/or	Glass Size (x2)		Weight of Bricks	Weight without Bricks
	(522.157)	(many	(aramo i oi iloai)		3011124011011	7.1557.000	Blower	Width	Height	0.2.10.10	
NZ7000*	7	32"	N/A	12"	Yes	No	No	19 1/4"	40 7/8"	300 lbs	1050 lbs
NZ8000**	7	32"	N/A	12"	Yes	No	No	28 5/8"	40 7/8"	300 lbs	1150 lbs

<sup>\*</sup>Tested and listed by Intertek Testing Services Ltd. as per North American standards: CAN/ULC S610, UL 127 for factory built fireplaces.

\*\*Tested and listed by Intertek Testing Services Ltd. as per North American standards: ULC S610, UL 127 for factory built fireplaces. Certified to EPA low mass wood burning fireplace phase 2 Voluntary program emission levels.



## NAPOLEON - CELEBRATING OVER 40 YEARS OF HOME COMFORT PRODUCTS









24 Napoleon Road, Barrie, Ontario, Canada L4M 0G8 103 Miller Drive, Crittenden, Kentucky, USA 41030 7200 Trans Canada Highway, Montreal, Quebec, Canada H4T 1A3

Tel: 705-721-1212 Fax: 705-722-6031 napoleonfireplaces.com













Authorized Dealer